

STEREO POWER AMPLIFIER

- Large output 300 W / 8 ohms, 600 W / 4 ohms, 900 W / 2 ohms
   10-parallel push-pull output stage power transistors
   Instrumentation amplifier principle
   Current feedback amplification circuits
   Balanced Remote Sensing
   MCS+ circuit
   High damping factor of 1,000
   Speaker output protection
   Highly responsive large-scale power meters
   Support for bi-amping and bridged mode connection





# High output stereo power amplifier bursting with musical expression

The P-7500 is our flagship model Class AB stereo power amplifier that provides supreme driving performance. The power amplification stage uses a 10-parallel push-pull power transistor architecture, providing a rated output power of 300 W / 8 ohms that vastly exceeds that of conventional models. Boasting an impressive signal-to-noise ratio of 130 dB and a damping factor of 1,000, it can effortlessly drive massive speakers and create musical recreations overflowing with energy. The P-7500 brings out the best of any speaker, allowing you to enjoy never-before experienced soundscapes.

# Groundbreaking technology

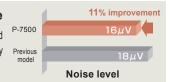
The P-7500 power amplifier uses state-of-the-art circuitry and the highest quality materials to achieve a perfect blend of refined responsiveness and groundbreaking technology.

#### ■ Ample output power

The 10-parallel push-pull power transistor output stage produces linear output power of 300 W into 8 ohms or 600 W into 4 ohms, and a whopping 900 W into 2 ohms of maximum output power.

## ■ Ultra low noise performance

Ideal gain distribution and other sophisticated techniques improve noise level suppression by 11% over the previous model.

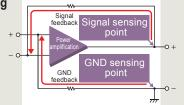


## ■ High damping factor

With a damping factor of 1,000, the speakers can be driven with full control over the counter-electromotive forces to get the most out of your speakers.

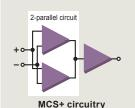
#### ■ Balanced remote sensing

Balanced remote sensing improves damping factor by feeding back the GND at the same time as signal output from the speaker terminals.



# ■ MCS+ (Multiple Circuit Summing-up) principle

By placing the voltage amplification stage in a two-parallel circuit layout, the MCS+ circuit theoretically reduces the noise floor by 30%.

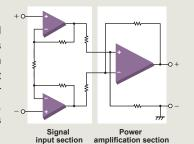




2-parallel circuit layout of MCS+ principle

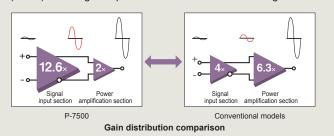
#### ■ Instrumentation amplifier

With balanced circuits in the signal input section, the amplification stage is comprised entirely of an instrumentation amplifier principle that equalizes input impedance on the + and - sides, for excellent external noise suppression, and providing optimal circuitry for this high-end audio amplifier.



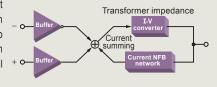
# ■ Ideal gain distribution

Noise level suppression has been dramatically improved by assigning a high gain  $(12.6\times)$  in the signal input section with excellent noise figure results.



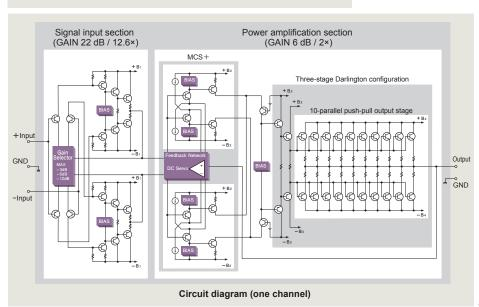
#### ■ Current feedback amplification topology

The current feedback amplification circuit offers excellent phase characteristics in the high-frequency range with almost no impact on the frequency response even when gain is switched, resulting in natural and dynamic driving of the speakers.



### ■ Three-stage Darlington configuration

The three-stage Darlington configuration that drives the final output stage by a two-stage drive circuit minimizes any negative influence on the output stage from the counter-electromotive forces of the speakers.





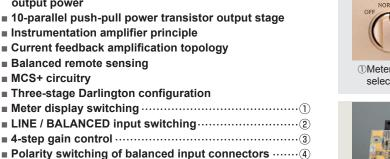
Advanced features ■ 300 W / 8 ohms, 600 W / 4 ohms, 900 W / 2 ohms large output power ■ 10-parallel push-pull power transistor output stage ■ Instrumentation amplifier principle ■ Current feedback amplification topology ■ Balanced remote sensing


■ Ideal gain distribution in the signal input section ······(6) ■ Speaker output protection with short-circuit detection ··· (7)

■ Edgewise coils improve damping factor ······· ⑨ ■ Highly reliable MOS-FET switches with no mechanical ■ Large, high-efficiency toroidal transformer ································· ■ High-capacity 60,000 µF filtering capacitors ···········① ■ Large, hi-sensitivity -50 to +3 dB power meters ·······(4)

■ Large speaker terminals connected directly to

■ High-carbon cast iron insulator feet with superior ■ Power amplification section with a large heat sink ····· (6)












polarity selector



⑤Operation selector
















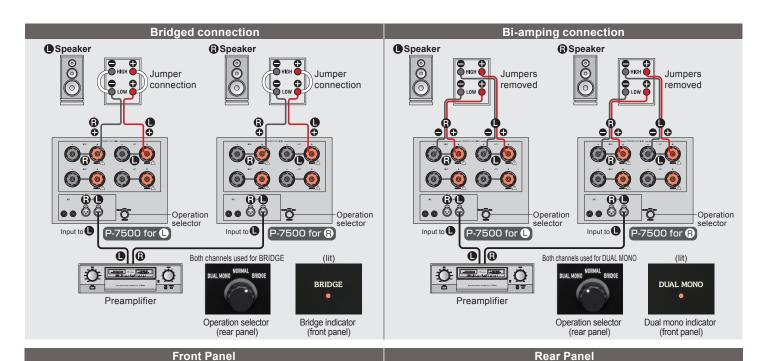








stereo power amplifier P-7500





Rated Output (20 – 20,000 Hz, 0.05%)	Load	8 ohms	8 ohms   4 ohr		2 ohms		
	Normal / bi-amping connection	300 W 600 W		W*1	900 W*1		
(20 - 20,000 112, 0.03 /6)	Bridged connection	1200 W*1 1800 W*1			_		
Total Harmonic Distortion (20 – 20,000 Hz)	Normal / bi-amping	2 ohms		0.05%			
	connection	4 to 16 ohms		0.03%			
	Bridged connection	4 to 16 o	hms	0.05%			
Intermodulation Distortion	0.0	01%					
Frequency Response	At rated output	20 - 20,000 Hz (+0, -0.2 dB)					
	At 1 W output	0.5 - 160,000 Hz (+0, -3.0 dB)					
Damping Factor	Normal / bi-amping connection	1,000 or greater					
Input Impedance	BALANCED / LINE input	40 kilohms / 20 kilohms					
Input Sensitivity	Output	At rated output At		At 1	W output		
	Normal / bi-amping connection	1.95 V 0.11 V		).11 V			
	Bridged connection	3.90 V 0		).11 V			
Signal-to-Noise Ratio (A-weighted, input shorted)	Gain Switch at MAX / at –12 dB	130 dB / 135 dB					

Gain	Gain sw	itch	MAX	-3 dB	-6 dB	-12 dB		
	Normal / bi-amping / br	idged connection	28 dB	25 dB	22 dB	16 dB		
Power Meters	Forma	at	Logarithmic scale, with illumination off switch					
	Display range			+3 dB				
	Peak hold	3 sec. / ∞ switchable						
	During bridged	Displays same value for left and right						
Power Requirements	120/220/230 V AC, 50/60 Hz (Voltage as indicated on rear panel)							
Power Consumption	Idle		142 W					
	In accordance with IEC 62368-1		450 W					
Consumption	Stand-by		0.3 W					
Maximum Dimensions	Width 465 mm (18.3") × Height 238 mm (9.4") × Depth 515 mm (20.3")							
Mass	Net	49.0 kg (108.1 lbs)						
	In shipping carton	58 kg (128 lbs)						

- "Normal connection" indicates standard stereo operation.
- \*1: Limited to music signals

#### Supplied accessories AC power cord

- This product is available in versions for 120/220/230 V AC. Make sure that the voltage shown on the rear panel matches the AC line voltage in your area.
- The 230 V version has an Eco Mode that switches power off after 120 minutes of inactivity.

  The shape of the plug of the supplied AC power cord depends on the voltage rating and destination country.



https://www.accuphase.com C2204Y 850-2229-00 (B1) PRINTED IN JAPAN